

FIWARE for the Next Generation Internet Services for the WATER sector

How to link physical and digital worlds for WATER?

Speaker, Organisation

Logo of the speaker's organisation

Name of the Event

Date

Place, Country

The project in a nutshell



Needs & Challenges

Main Objectives

FIWARE ecosystem

Approach & methodo

4 Demo Cases

3 Demo Networks

Expected Impacts

How to be part?

Some datas

3 years (2019-2022)

5 M€

(450M€ from EASME)

14 partners

(experts in ITC, water and social sciences, coordinated by OIEau)

3 Demo Networks

Municipal Governments
Policymakers and managers
SMEs and innovators



This project has received funding from the European Union's Horizon 2020 research and innovation programme under grant agreement No. 821036.

Project Consortium

4 Demo Cases

Athens Water Supply and Sewerage (GR)

Cannes Water Distribution System (FR)

Amsterdam Wastewater Treatment (NL)

Smart metering (UK)



Skills

ICT

Stand., sensors

Data analytics

Water

Social Science

Innovation

Water Utilities

Needs & Challenges

Main Objectives

FIWARE ecosystem

Approach & methodo

4 Demo Cases

3 Demo Networks

Expected Impacts

How to be part?

Water digitalisation: a major challenge



Main current problem: low level of maturity of the ater sector concerning:

- integration and standardization of ICT solutions
- the business processes of these solutions
- the relative implementation of legislative framework

(source: Digital Water Action Plan of the ICT4Water cluster for the EC)

Causes: - fragmentation of the water sector – no holistic vision

- lack of integration and standardisation of the technologies

Existing needs:

- exploit the value of data for the water sector
- develop and test robust and cybersecured systems
- create water-smart solutions and applications
- ensure interoperability and higher information capacity
- design tailored solutions adressing a real need (optimisation, prediction, diagnosis, real-time monitoring... supports to water management!)

What is this project about?



Needs & Challenges

Main Objectives

FIWARE ecosystem

Approach & methodo

4 Demo Cases

3 Demo Networks

Expected Impacts

How to be part?

Main goal

Link the water sector to FIWARE, an open and license free smart solution platform:

- by showing the potential of its interoperable and standardized interfaces
- by demonstrating a series of complementary and exemplary paradigms (4 DC)
- by promoting an EU and global wide network of users (3DN + SMEs Challenges)

In fine: create the **Fiware4Water ecosystem** and prove its innovative potential (technical, social and business)

Usefull for who?

- Wat. sector end-users: cities, wat. utilities, wat. authorities, citizens and consumers
- Solutions providers: private utilities, SMEs, developers

Concretely...

- Modular and open APIs will be built to address water management challenges, with a seamless integration with existing legacy systems
 - Technologies will be dev., tested and deployed (multiparameter sensors)
 - A community of adopters will be created
 - The potential of the Fiware4Water solution will be showcased

What is FIWARE?



Needs & Challenges

Main Objectives

FIWARE ecosystem

Approach & methodo

4 Demo Cases

3 Demo Networks

Expected Impacts

How to be part?

FIWARE was funded by the EC (2011-2016) as a major flagship **PPP** to support SMEs and developers in creating **Next Generation of Internet** (NGI) services.

= the main ecosystem for **Smart Cities Initiatives** for cross-domain data exchange

Technology that is free, for all and ever



Curated framework of open source components Royalty-free Common Information Models Inclusive approach, lowering barriers to contribution Compelling Roadmap (blockchain, AI, robotics, ...)

A growing **Ecosystem** around the technology



"Powered by FIWARE" Solutions and Platforms
"FIWARE-ready" Systems, IoT Devices
FIWARE Services (consultancy, training, integration, support)
FIWARE Marketplace website publishing validated offerings

A Community engaged in the success



Board of Directors (BoD) providing strategic direction Technical Steering Committee driving technical decisions Domain Committees where members setup collaborations Network of iHubs and Evangelists acting locally

A **Foundation** bringing support and doing for the common good



Protecting the Brand and compliance with Code of Conduct Augmenting global reach through relevant partnerships Empowering the Community bringing support to their activities Promoting FIWARE and recruiting new Community members Bring means for validating FIWARE technologies and offerings

What are we doing?



Needs & Challenges

Main Objectives

FIWARE ecosystem

Approach & methodo

4 Demo Cases

3 Demo Networks

Expected Impacts

How to be part?

Water for FIWARE: Building the Fiware4Water ecosystem for data sharing, interoperability, smart applications integrated with legacy systems

TIER 1

FIWARE potential End-Users requirements

4 demo cases as Fiware4Water paradigms

Interoperability Data sharing/IOT Compliance with legacy systems Smart water APIs and devices

TIER 2

ConCensus SMEs Challenges

3 demo networks to accept Fiware4Water as building block for the Smart Cities

Municipalities, local authorities

Networks of end-users

Developpers, SMEs, business sector

Applications and Devices accross the entire water cycle in large scale demo cases

Engage a wide audience of key water stakeholders in inderstanding, developing and adopting Fiware4water ecosystem and applications

Real World Applications-Tier 1 Stiware 4 Water



DC#1: raw water supply optimization in Athens (GR)

Needs & Challenges

Main **Objectives**

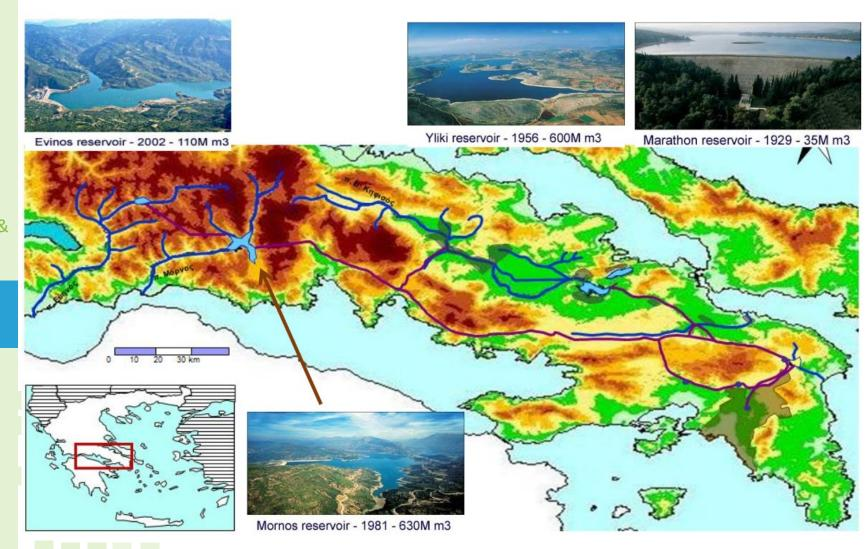
FIWARE ecosystem

Approach & methodo

4 Demo **Cases**

3 Demo **Networks**

Expected Impacts



Real World Applications-*Tier 1*



DC#1: raw water supply optimization in Athens (GR)

Needs & Challenges

Main Objectives

FIWARE ecosystem

Approach & methodo

4 Demo Cases

3 Demo Networks

Expected Impacts

How to be part?

Context

- The Water Company of Athens's (EYDAP) external raw water supply system serves the city of Athens (5.000.000 inhabitants) with 420 hm3/y.
- The system comprises of around 500 km of aqueducts, and 4 major water reservoirs
- The hydrosystem's operation relies on a network of water quantity and quality sensors and related hydraulic and resource management calculations to select the optimal reservoirs to extract water from and the optimal route to follow for the water to reach Water Treatment Plants in Athens (5 open channel flowmeters, more than 10 close pipe flow meters, more than 50 open channel water level meters and 12 water quality meters (turbidity, conductivity, temperature)).

Challenge - Upgrade of the supervisory system and digital water strategy

- Integration of different sensors from different vendors into a common system
- Development of different applications (models, analytics) on the data available
- Interface seamlessly with and provide added value to legacy systems (sensors and online control systems)

Role of Fiware4Water

- Integrate operational sensors and other new real-time surveillance methods
- Develop FIWARE compliant analytics and models to analyse datas and provide operational decision support for:
 - 1) Optimization of water conveyance from sources to treatment plants
 - → Development of a water quantity routing application providing (offline) what-if hydraulic scenario
 - 2) Early warning systems for turbidity, to allow the treatment plants processes customization
- → Development of a real time water quality early warning application providing a medium-term (1-2 d) forecast of high turbidity and subsequently alert treatment plants (3-5h in advance)

Real World Applications-Tier 1 Stiware 4 Water



DC#2: water distribution syst management in Cannes (FR)

Needs & Challenges

Main **Objectives**

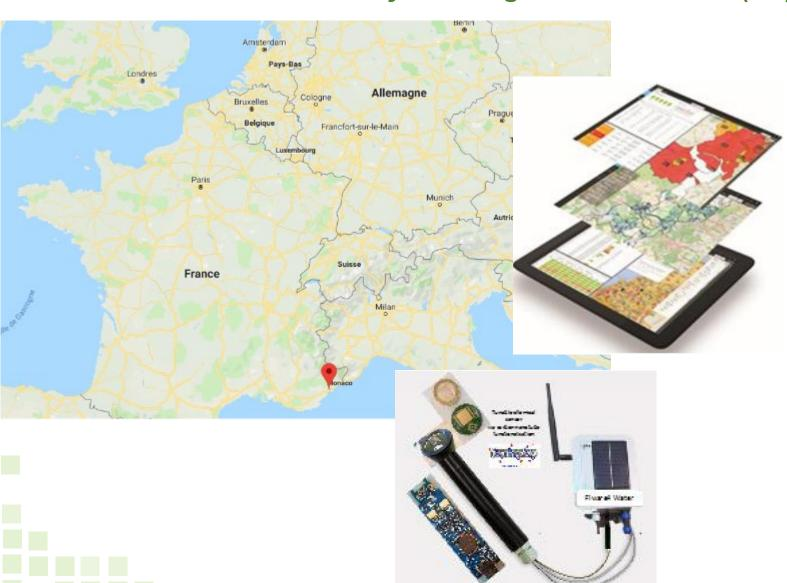
FIWARE ecosystem

Approach & methodo

4 Demo **Cases**

3 Demo **Networks**

Expected Impacts



Real World Applications-Tier 1 Seriware4Water



DC#2: water distribution syst management in Cannes (FR)

Needs & Challenges

Main **Objectives**

FIWARE ecosystem

Approach & methodo

4 Demo Cases

3 Demo **Networks**

Expected Impacts

How to be part?

Context

- Cannes = touristic city: sunny climate, beaches and its famous Film Festival Population: 181,000 permanent inhabitants but 500,000 during the peak season-Operation
- Water management very challenging in this water scarce environment Total production capacity: 31 hm3 / year (26 hm3 / year on average), Distribution network: 987 km long
- SUEZ Eau France = Private operator providing Drinking Water to SICASIL (8 municipalities, including Cannes)

Challenge — Improve the water distribution system

- Efficient and proactive water management during summer to better anticipate water availability
- Improve monitoring and medium-term forecast of water demand
- Monitor water quality parameters all along the distribution networ
- Detect and reduce leakages

Role of Fiware4Water

Water quantity

- Develop IT connectors for exchanging data between the FIWARE platform and SUEZ legacy softwares
- Improve the short-term water demand forecast (several days ahead)
- Develop control modules for managing the water supply system in real time
- Build-up a model forecasting the capacity of water resources (4 months ahead)
- Improve the leak detection

Water quality

- Evaluate the anomaly detection module
- Install and evaluate the PROTEUS probe In lab and then in full scale on the SICASIL network

Real World Applications-Tier 1 Stiware4Water



DC#3: intelligent control of WWT in Amsterdam (NL)

Needs & Challenges

Main **Objectives**

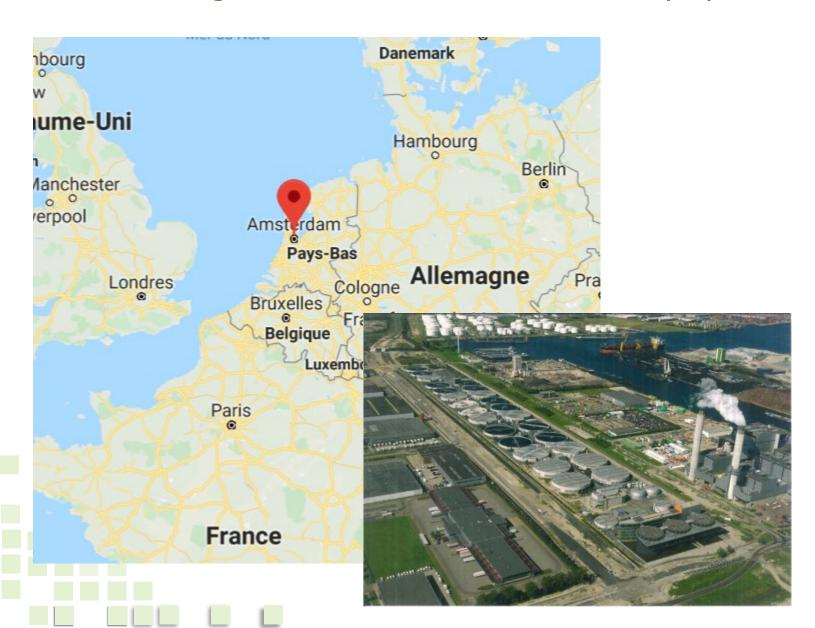
FIWARE ecosystem

Approach & methodo

4 Demo **Cases**

3 Demo **Networks**

Expected Impacts



Needs & Challenges

Main Objectives

FIWARE ecosystem

Approach & methodo

4 Demo Cases

3 Demo Networks

Expected Impacts

How to be part?

Real World Applications-*Tier 1*



DC#3: intelligent control of WWT in Amsterdam (NL)

Context

- Waternet's WWTP West has a capacity of 1 Million population and serves the city of Amsterdam
- Amsterdam is a FIWARE supporter city as part of the Open and Agile Smart Cities Initiative
- The process automation will be renewed and the IT architecture of WNT is in fast development The target is to optimally benefit from implementation of upcoming technologies such as Artificial Intelligence (AI), Internet of Things (IoT), Business Intelligence (BI)
- Currently the control loops of WWTP West are largely dedicated to a single process. With the use of real-time plant data, process models and external data sources a more optimal plant-wide control can be achieved.

Challenge — Optimise WWT operations thanks to ICT

- Reduction of N₂O emission and energy demand to achieve climate neutral, which can be largely overcome via a more stable operation.
- Increase the capacity of the current treatment plant, to support the ever-increasing influent flow, with a more stable operation

Role of Fiware4Water

- Use historical data analytics from real(time sensing to predict the dynamic behaviour of the treatments
- Installation of new sensors
- Development of tools to determine oxygen setpoints, nitrification capacity or in-situ respiration.
- Creation of robust and transferable control algorithms to reduce N₂O emissions, to reduce energy demand and to improve overall treatment efficiency

Real World Applications-Tier 1 Stiware 4 Water



DC#4: smart metering & citizen engagement in UK

Needs & Challenges

Main **Objectives**

FIWARE ecosystem

Approach & methodo

4 Demo **Cases**

3 Demo **Networks**

Expected Impacts





Real World Applications-*Tier 1*



DC#4: smart metering & citizen engagement in UK

Needs & Challenges

Context

Main Objectives - Site: Great Torrington, North Devon, UK

- The area consists of approximately 3200 properties with community schools, social clubs and local shops

- Large number of vulnerable customers who are mostly unmeasured,

- Signe feed DMA with a confined water network and close to SWW assets

FIWARE ecosystem

Challenge - Upgrade of the supervisory system and digital water strategy

Approach & methodo

- **Improve water efficiency through customer engagement**: drive behaviour change and demonstrate to customers the link between water efficiency and lower household bills

4 Demo Cases

- **Propose affordable bills and tackle water poverty**: re-engage vulnerable customers with their water bills and save them money by installing smart meters
- **Develop a scalable solution**: test the possibility to use FIWARE to quickly move from R & D to a business wide, sustainable solution

3 Demo Networks

Role of Fiware4Water

Expected Impacts

- Installion of ~1500 smart meters in the area
- Transmission of 15 minute flow data at chosen intervals throughout the day to the FIWARE platform
- Big data analytics and development of 3D high visualisation techniques to show data from the smart meters at household level
- Development of modular applications giving feedback to individual customers (and customer groups) about their water use and encouraging behavioral change and water savings

Awareness raising-Tier 2



DN#1: municipalities

Needs & Challenges

Main Objectives

FIWARE ecosystem

Approach & methodo

4 Demo Cases

3 Demo Networks

Expected Impacts

How to be part?

Targeted audience

Lower Danube (Romania, Bulgaria, Hungary, Croatia, Serbia and Moldova), the Middle East (Jordan, Israel and Palestine) and North Africa (Tunisia and Morocco)

Context

- weak economic conditions of these regions → affect their water sector capacity to implement water, wastewater and ecosystem innovations.
- investments in water networks are a priority but implementation of smart devices and services is lagging behind
- low funding availability → low capacity of development and implementation of new solutions by water companies and authorities have little capacity

Approach

- select several (4-7) countries
- assess the potential for uptake of the Fiware 4 Water portfolio of Smart Devices and APIs
- analyse of the development stage of digitalisation of their water sectors
- consider existing institutional and legal frameworks enabling IT innovation in water sector
- identify potential technical gaps that could delay application of Fiware4Water services

For the most promising markets: selection of the most relevant *Fiware4Water* solutions in the local context to be adopted and further developed (*ConCensus*)

Awareness raising-*Tier 2*



DN#2: water authorities

Needs & Challenges

Main Objectives

FIWARE ecosystem

Approach & methodo

4 Demo Cases

3 Demo Networks

Expected Impacts

How to be part?

Targeted audience

International Network of Basin Organisations (INBO):

- Basin Organizations entrusted by relevant public administrations with IWRM at the level of river basins, lakes or aquifers, either national, federal or transboundary
 - 192 full Members or Permanent Observers from 88 countries worldwide

Context

INBO has a role of support to its members, to facilitate the implementation of tools suitable for institutional and financial management, programming, **organization of databanks and information systems**

Approach

- Organisation of 6 workshops (2022) linked to events driven by its regional branches (Europe, Africa, Mediterranean, South America, North America, Central Asia)
- Showcase the benefits of *Fiware4Water* smart applications and devices for managing water in an integrated way

Awareness raising-Tier 2



DN#3: technologies providers

Needs & Challenges

Targeted audience

Main Objectives

FIWARE Innovation Hubs: European Manufacturing SMEs, Cities and water managers

FIWARE ecosystem

Context

Approach & methodo

lack of access to advance ICT solutions → decrease in SMEs agility and higher cost
 → productivity affected

4 Demo Cases - smart water management solutions require SME architecture that embraces convergence of many systems at once

3 Demo Networks - "Smart" implies challenges: data security implications, innovation relying on the combination of technical knowledge and access to finance...

Approach

Expected Impacts

- build on the FIWARE Mundus programme and approach to create an inclusive and continuously growing network of water management innovation hubs

How to be part?

- contribute to a rapid commercialization of those smart water management solutions through the Fiware4Water platform for smart water management

Expected impacts



Needs & Challenges

Main Objectives

FIWARE ecosystem

Approach & methodo

4 Demo Cases

3 Demo Networks

Expected Impacts

How to be part?

El#1: Interoperability of decision support systems through the identification and use of ICT/water vocabularies and ontologies in view of developing or improving ICT/water standards

EI#2: Improved decision making on water management, related risks and resource efficiency through increased **real-time** data

EI#3: Maximising return on investments through i) reduced operational costs for water utilities, ii) **improved performance** of water infrastructures, and iii) enhanced access to and interoperability of data

El#4: Enhanced public awareness on water consumption and usage savings

EI#5: Market development of integrated and cyber-resilient ICT solutions and systems for smart water management, and opening up of a **digital single market** for water services

EI#6: Implementation of the **objectives of the EIP Water**, especially, reducing the environmental footprint of the main water-dependant activities and improve their resilience to climate changes and other environmental changes

You're interested to be in?



Needs & Challenges

Main Objectives

FIWARE ecosystem

Approach & methodo

4 Demo Cases

3 Demo Networks

Expected Impacts

How to be part?

You can use this slide to attract attention of the audience about an on-going activity.

Exemple: during IDRIM conference (Oct 2019), OlEau invited participants to fill in the online surveys (WP1)

Join us



@Fiware4Water



Fiware4Water

Be informed

Contact our Communication leader: n.amorsi@oieau.fr



thank you

Speaker, Organisation mail

